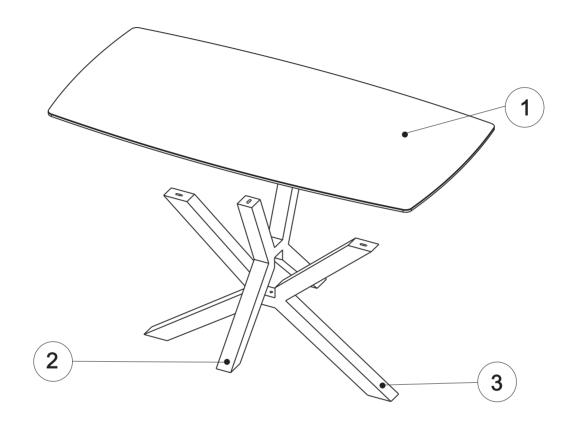
2200-REC/2400-REC

2.2m/2.4m Rectangle Table

Assembly instructions



GETTING TO KNOW YOUR PRODUCT



Component supplied

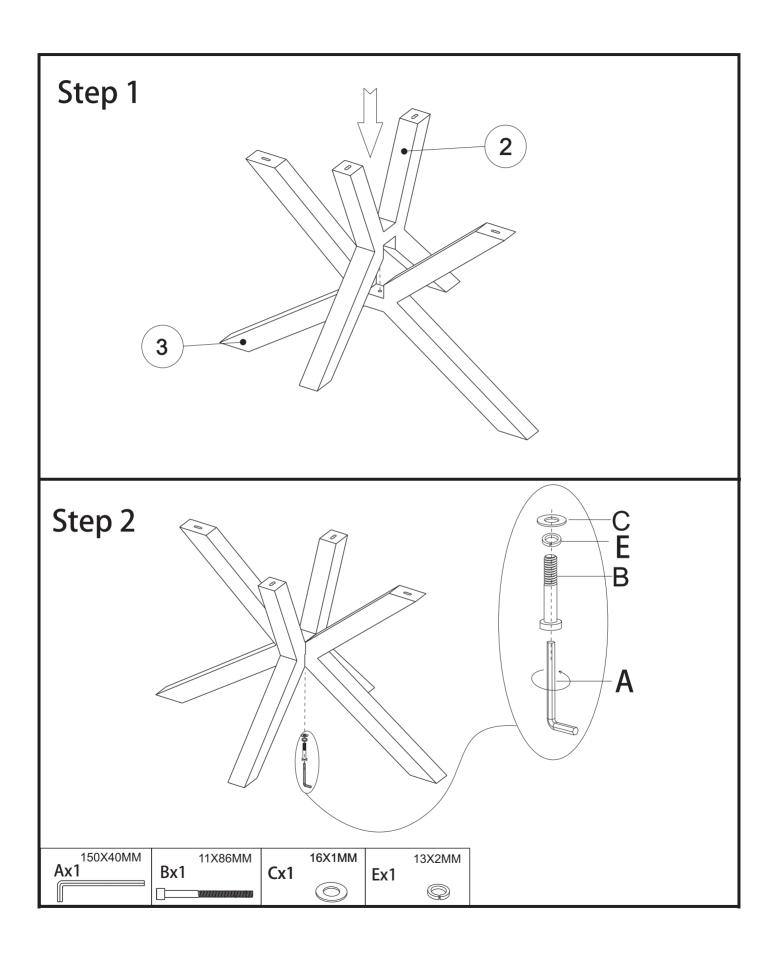
Ref	Dimensions	visual	Qty			
1	220x100cm/240x100cm	• • • • • • • • • • • • • • • • • • •	1			
2	71.8x80.6x7cm		1			
3	71.8x160x7cm		1			

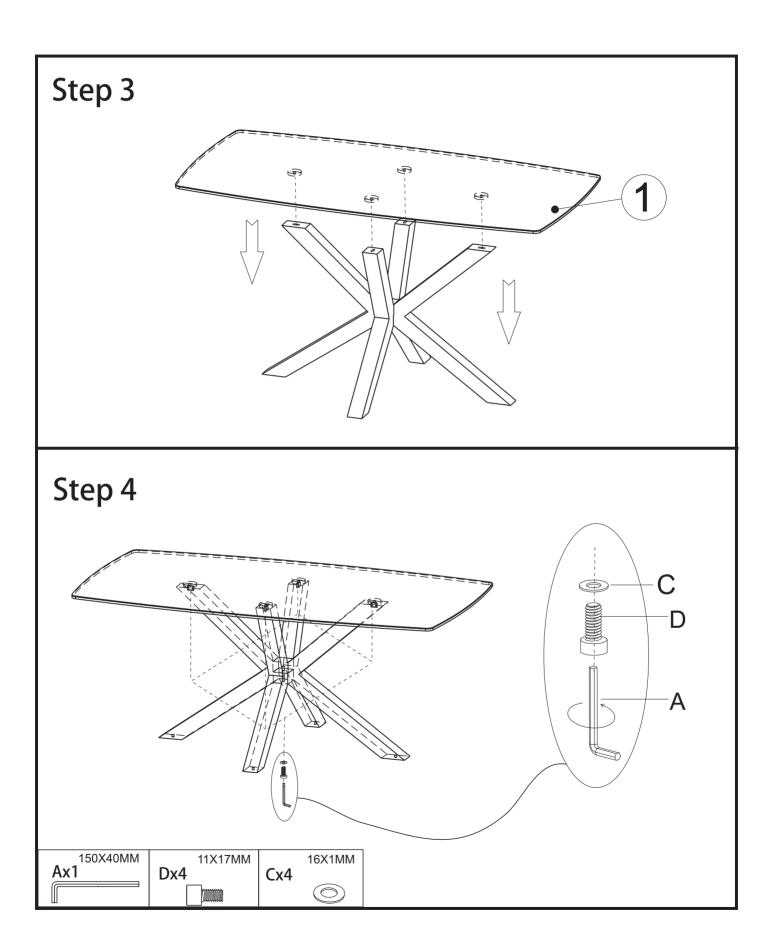
Fixture and Fittings supplied(actual size)

mm 10 20 30 40 50 60 70 80 90 100 110 120 130 140 150 160 170 180

REF	DIMENSIONS	QTY	Spare Part *		 											
А	150X40MM	1	0													
В	11X86MM	1	0													
С	16X1MM	5	0													
D	11X17MM	4	2													
Е	13X2MM	1	0													

^{*} Just to let you know we have included a small quantity of fixings in case of mishap, so don't worry if you've got a few left when you've finished.





Step 5 The table legs have height adjustable foot pads to allow you to easily level your table on uneven floors.
Simply turn the foot pads to adjust the height.

